

# **ATyS**

Motorised and automatic transfer switches from 125 to 3200 A













# A totally safe transfer, whatever the application

The design of the products in the ATYS family, based on proven load break switch technology, guarantees both the continuity of the power supply and the safety of operators. Its stable positions allow energy consumption to be minimised whilst ensuring maximum immunity to electrical network disturbances, making this a truly robust and reliable solution.



# Ensures availability of the electrical power supply under all circumstances

The functions and design of the ATYS product range all work towards one key objective: ensuring the supply of loads downstream, via **rapid transfer** from one source to another. These products have three operating modes, which increase the ability to select the most reliable source **under all circumstances**. The products only require a power supply when changing position, which increases their reliability and service life.

### Simplicity ensures safety

Thanks to their on-load switching capacity, coupled with their Auto and Manual operating modes, the ATYS are simple to use and 100% secure. The selection of the power supply source to the load can be achieved in three different ways:

- using the front operation handle (Manual mode),
- remotely, using the input for position control commands (Auto mode),
- automatically, depending on the availability of sources (Auto mode).

  To ensure technical interventions downstream of the product are as secure as possible, ATYS have a high-performance padlocking function which is an efficient addition to the breaking functions.

### To find out more...

### Visit our website:

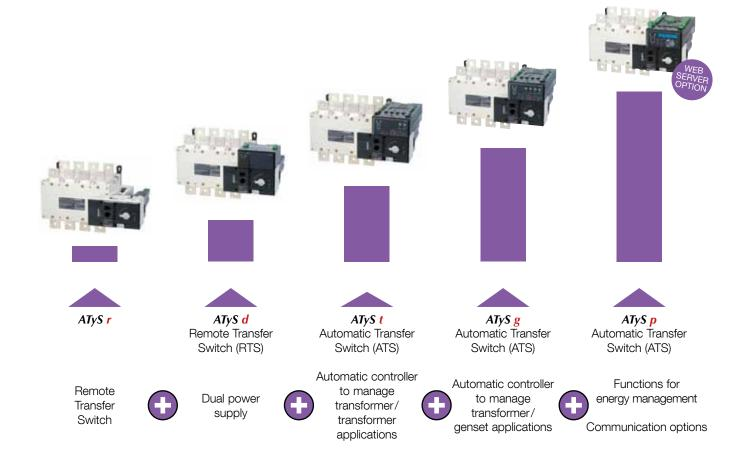
www.socomec.com/en/transfer



# **ATyS** family

A complete range of transfer switches, from 125 to 3200 A, adapted to all your applications

Five product versions are available, ensuring a solution suited to your application.



### Automatic version (ATS) or motorised version (RTS)?



The ATYS t, ATYS g and ATYS p (ATS) versions differ from the ATYS and ATYS d in that they integrate an automatic controller.

This means that the products themselves monitor the availability of sources, start the generators if necessary and automatically switch to the available source.

Conversely, ATYS and ATYS d (RTS), require **an external controller** to provide them with switching commands.

# Benefits of the ATyS range



## Plug and play solution

### Integrated auto-configuration

As standard, all automatic versions have the auto-configuration function which enables automatic setting of the nominal voltages and frequencies for the network. Simply cable the product, which will then measure the values and record them.

### Quick installation

All ATYS products are factory assembled and require minimum cabling, thereby simplifying the installation and reducing the amount of time required to be operational.

For ATYS t and ATYS g, configuration adjustment is achieved via potentiometers, requiring only a screwdriver and a few minutes.



## Manual emergency control

In the event of an emergency, it can be controlled quickly, easily and safely using an emergency handle. This handle is very easy to fit and no motorised or automatic transfer can take place when the handle is in place.





# Continuous information on product availability

Products in the ATYS range are equipped with a Watchdog relay which constantly monitors your product, thereby securing your installation.

This relay informs you of the capacity of your product to switch correctly following an electrical or automatic order.



## Robust products

All ATYS product versions are designed and tested in accordance with standard IEC 60947-6-1, the benchmark for transfer switches offering optimum design and operating features.

### Improved performance

### According to IEC 60947-6-1:

- AC 33-B up to 1250 A
- AC 32-B up to 2000 A • AC 31-B up to 3200 A




### Specific genset functions



ATYS g and ATYS p can be utilised for switching between transformer and generator power supply

sources. They have a genset run command and integrate on load and off load test functions. These functions ensure there is a good connection between the source transfer switch and the generator, and that these are both operating

The ATYS p also allows scheduled starts to be programmed for these different tests.



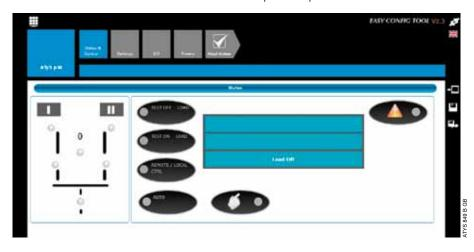
# The benefits of ATyS p

### Simple configuration software: Easyconfig

The **Easyconfig software** is ideal for reducing the time spent during complex configuration operations.

It allows the following parameters to be configured:

- type of application,
- voltage and frequency thresholds,
- timer values,
- inputs/outputs...



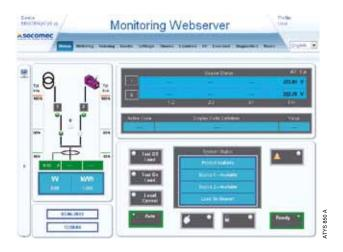
# Communication options which make the difference: Modbus, Ethernet and Webserver

Thanks to optional modules, ATYS p communicate using **Modbus** and **Ethernet** protocols.

The Ethernet communication module also integrates the **Webserver** function, allowing the ATYS p to be accessed via a web browser.

The Webserver function enables:

- product status display (product position and source status),
- the display of voltage measurements,
- the display of configured parameters,
- access to the event log.



### Additions to the range

### ATYS S and ATYS d S Motorised transfer switches from 40 to 125 A

Specially developed for manufacturers of small generators, ATYS S and d S enable simultaneous breaking and switching between two power supply sources up to 125 A (< 90 kVA).



TYS-S 018 A

# ATYS M modular transfer switches from 40 to 160 A

Four versions of ATYS M (remote-controlled and automatic) are available to meet the vast majority of your source switching application requirements.

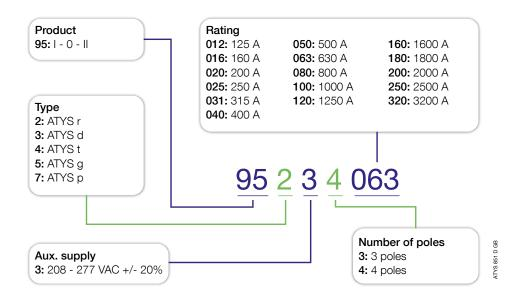


# Selection guide

Which type of 3 or 4	Which	n power	Which		
transfer?		oply?	application?	Supe	rvision?
	ATyS range: products fitted back-to-back 125 to 3200 A				
	ATyS r	ATyS d	ATyS t	ATyS g	ATyS p
Type of transfer					
Emergency manual transfer via handle	•	•	•	•	•
Remote controlled transfer using dry contact piloting (RTSE)	•	•			
Automatic transfer (ATSE)			•	•	•
Number of poles					
3 P	•	•	•	•	•
4 P	•	•	•	•	•
Supply type					
230 VAC single power supply	•				
230 VAC dual power supply		•	•	•	•
Connection of remote control interface					
Remote display D10		•	•	•	
Remote control interface D20					•
Automatic controller configuration					
Configuration by potentiometers and dip switches			•	•	
Configuration by screen and keyboard					•
Auto-configuration of the voltage and frequency			•	•	•
Application					
Generator - Generator applications	• (1)	• (1)			
Network - Generator application	• (1)	• (1)		•	•
Network - Network application	• (1)	• (1)	•	•	•
					1
Automatic controller functionalities					
Contact for product availability	•	•	•	•	•
Control of voltages and frequency			•	•	•
Control of phase rotation			•	•	•
Phase unbalance control					•
LED display of source availability		•	•	•	•
LED display of positions			•	•	•
On-screen display of meters and voltage/frequency measurements					•
On load and off load test				•	•
Load shedding					•
Display and measurement of power and energies (with CT option)					•
Supervision (with optional module)					
Scheduling of generator start-up					•
RS485 communication					•
Ethernet communication					•
Webserver via Ethernet module					•
Data log					•

<sup>(1)</sup> using an external controller.

### References for the ATYS range



# Socomec, your best asset

Socomec is an industrial group specialising in the availability, control and safety of low voltage electrical energy which meets the requirements of the industry and the service sector.

Disconnection, breaking, control... Since 1922 Socomec has gained a wealth of experience in these fields. The back-to-back manual transfer switch, designed and manufactured by Socomec and

now available in a compact motorised version, has become the world reference in powerswitching.

# Four key applications: the know-how of a specialist

Ensuring the availability and storage of high quality power.





Managing power and protecting persons and facilities.

Managing the energy performance of buildings.





Enabling available, safe and efficient energy.











# Socomec worldwide

### IN EUROPE

#### **BELGIUM**

Critical Power / Power Control & Safety / Energy Efficiency Power

Tel. +32 2 340 02 30 Fax +32 2 346 28 99 info.be@socomec.com

#### FRANCE

Critical Power / Power Control & Safety / Energy Efficiency

Tel. +33 1 45 14 63 00 Fax +33 1 48 67 31 12 dcm.ups.fr@socomec.com

#### **GERMANY**

#### Critical Power

Tel. +49 621 71 68 40 Fax +49 621 71 68 444 info.ups.de@socomec.com

### Power Control & Safety / Energy Efficiency

Tel. +49 7243 65292 0 Fax +49 7243 65292 13 info.scp.de@socomec.com

#### **ITALY**

### Critical Power

Tel.+39 02 98 242 942 Fax +39 02 98 240 723 info.ups.it@socomec.com

### Power Control & Safety / Energy Efficiency

Tel.+39 02 98 49 821 Fax +39 02 98 24 33 10 info.scp.it@socomec.com

### **NETHERLANDS**

Critical Power / Power Control & Safety / Energy Efficiency

Tel. +31 30 760 0900 Fax +31 30 637 2166 info.nl@socomec.com

### **POLAND**

## Critical Power

Tel. +48 22 825 73 60 Fax. +48 22 825 73 70 info.ups.pl@socomec.com

### Power Control & Safety / Energy Efficiency

Tel. +48 91 442 64 11 Fax +48 91 442 64 19 info.scp.pl@socomec.com

### **PORTUGAL**

# Critical Power / Power Control & Safety / Energy Efficiency

Tel.+351 261 812 599 Fax +351 261 812 570 info.ups.pt@socomec.com

#### **ROMANIA**

# Critical Power / Power Control & Safety / Energy Efficiency

Tel. +40 21 319 36 88 Fax +40 21 319 36 89 info ro@socomec.com

#### SLOVENIA

# Critical Power / Power Control & Safety / Energy Efficiency

Tel. +386 1 5807 860 Fax +386 1 561 11 73 info.si@socomec.com

#### **SPAIN**

# Critical Power / Power Control & Safety / Energy Efficiency

Tel. +34 93 540 75 75 Fax +34 93 540 75 76 info.es@socomec.com

### **TURKEY**

# Critical Power / Power Control & Safety / Energy Efficiency

Tel. +90 216 540 71 20-21-22 Fax +90 216 540 71 27 info.tr@socomec.com

### **UNITED KINGDOM**

### Critical Power

Tel. +44 1285 863 300 Fax +44 1285 862 304 info.uk@socomec.com

### Power Control & Safety / Energy Efficiency

Tel. +44 1462 440 033 Fax +44 1462 431 143 info.uk@socomec.com

### IN ASIA PACIFIC

#### **AUSTRALIA**

Critical Power / Power Control & Safety

Tel. +61 2 9325 3900 Fax +61 2 9888 9544 info.ups.au@socomec.com

#### **CHINA**

# Critical Power / Power Control & Safety / Energy Efficiency

Tel. +86 21 52 98 95 55 Fax +86 21 62 28 34 68 info.cn@socomec.com

### **INDIA**

# Critical Power / Power Control & Safety / Energy Efficiency

Tel. +91 44 39215400 Fax +91 44 39215450 & 51 info.in@socomec.com

### **SINGAPORE**

# Critical Power / Power Control & Safety / Energy Efficiency

YOUR DISTRIBUTOR / PARTNER

Tel.+65 6506 7600 Fax +65 64 58 7377 info.sg@socomec.com

### **THAILAND**

### Critical Power

Tel. +66 2 941 1644 7 Fax +66 2 941 1650 info.ups.th@socomec.com

### IN MIDDLE EAST

### **UNITED ARAB EMIRATES**

Critical Power / Power Control & Safety / Energy Efficiency

Tel. +971 4 29 98 441 Fax +971 4 29 98 449 info.ae@socomec.com

### IN AMERICA

### **USA, CANADA & MEXICO**

### Power Control & Safety / Energy Efficiency

Tel. +1 617 245 0447 Fax +1 617 245 0437 info.us@socomec.com

### OTHER COUNTRIES

#### **NORTH AFRICA**

Algeria / Morocco / Tunisia info.naf@socomec.com

#### AFRICA

#### Other countries

info.africa@socomec.com

### **SOUTH EUROPE**

Cyprus / Greece / Israel / Malta info.se@socomec.com

### **SOUTH AMERICA**

Tel. +34 93 540 75 75 info.es@socomec.com

### MORE DETAILS

www.socomec.com/worldwide

### **HEAD OFFICE**

### SOCOMEC GROUP

SAS SOCOMEC capital 10678740 € R.C.S. Strasbourg B 548 500 149 B.P. 60010 - 1, rue de Westhouse F-67235 Benfeld Cedex - FRANCE Tel. +33 3 88 57 41 41 Fax +33 3 88 74 08 00 info.scp.lsd@socomec.com

## www.socomec.com













